







Library Network Support Services: modernising libraries in Armenia, Moldova and Belarus through library staff development and reforming libraries [LNSS].

Practical application of the Questionnaire using SURVEY MONKEY https://surveymonkey.com

(better feedback and improved access to informational resources)

The trainer: Valentina Topalo, Head of office, SL USARB









- A free software / Platforms that can create online surveys
- It provides the ability to create a questionnaire with 10 questions and 100 answers
- It 's an easy tool to use, generating a link which will be questionnaire
- Not depend on a manager of a website









Survey Monkey https://www.surveymonkey.com

- Using questionnaires are welcome to achieve a research, a statistical analysis coming to work easier in the bachelor, master, doctoral, studies, Information literacy classes etc ...
- You can use Survey Monkey version in English or Russian









RESEARCH TOPIC

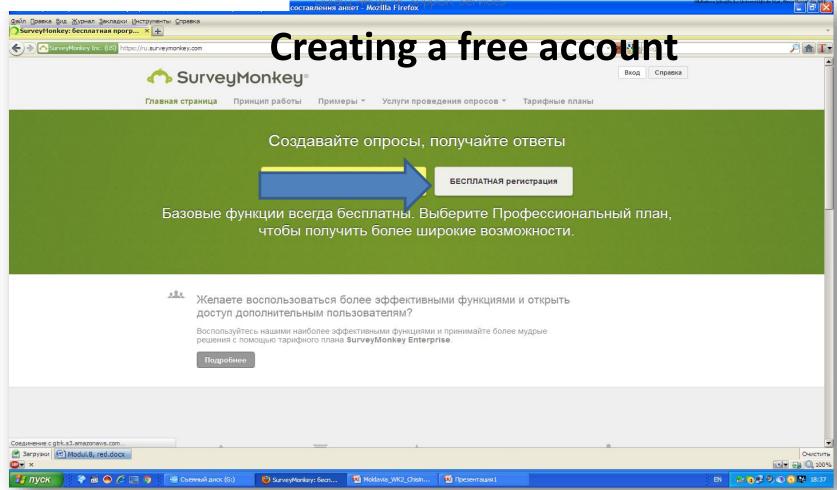
- Establishing a research topic
- The questions help to solve research difficulties











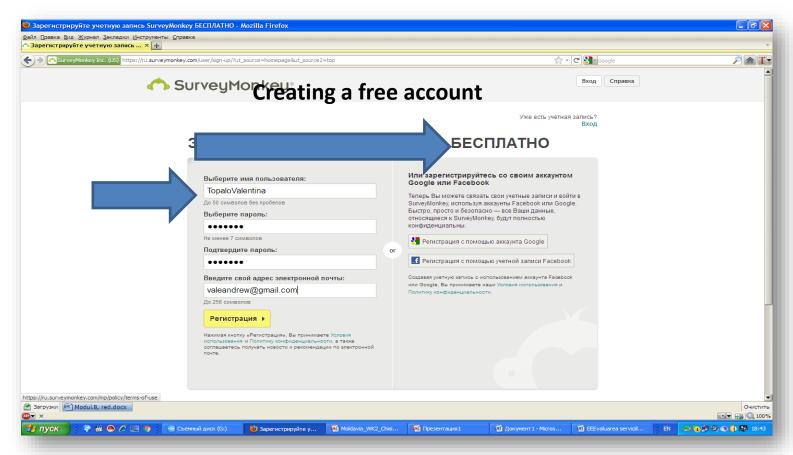


Co-funded by the Erasmus+ Programme of the European Union









Pilot Training Module on Collection Development Policy in the framework of Erasmus+ LNSS Project, *February 10,* 2017

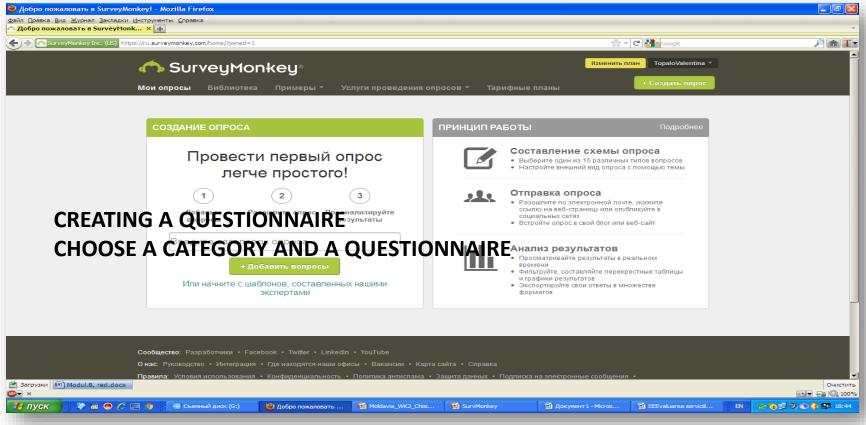








CREATING A QUESTIONNAIRE CHOOSE A CATEGORY AND A QUESTIONNAIRE



CBHE-JP (2015-2018

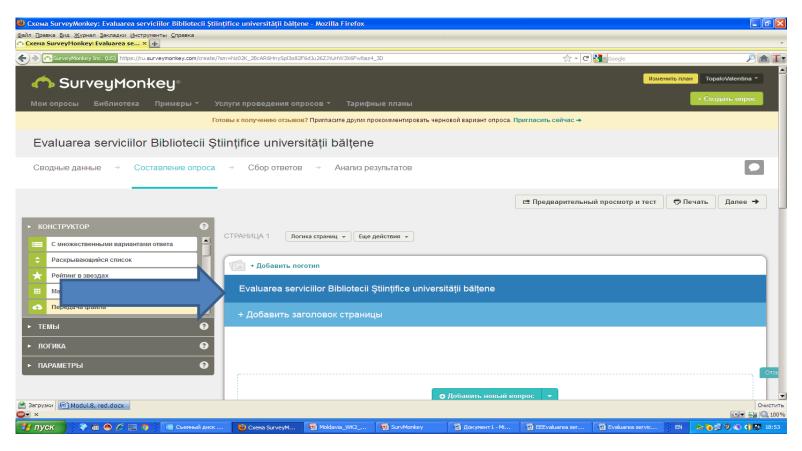








ADD TITLE PAGE WITH LOGO



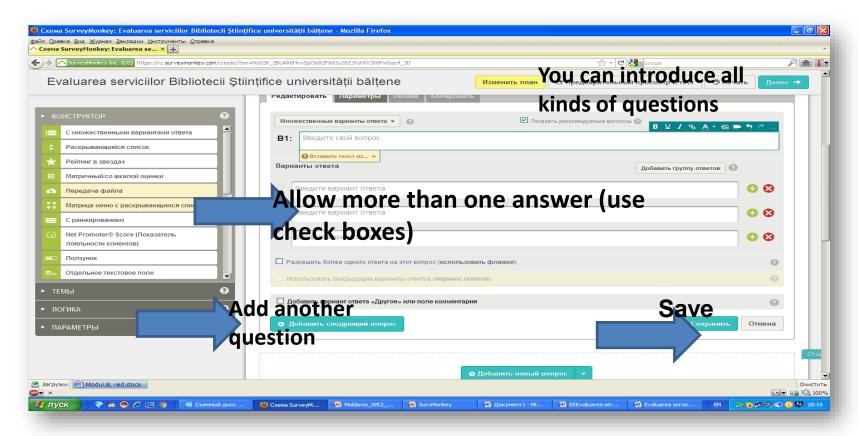








INTRODUCTION OF QUESTION, ANSWERS, SAVED



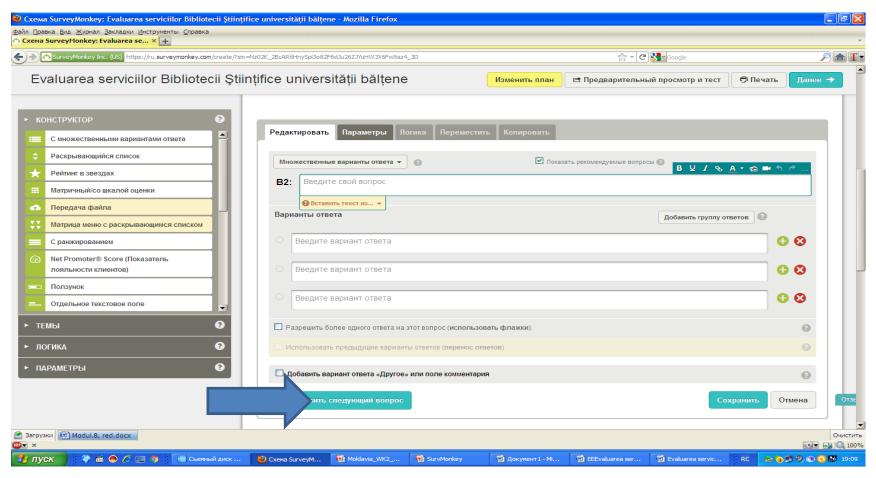
Pilot Training Module on Collection Development Policy in the framework of Erasmus+ LNSS Project, *February* 10, 2017







CAN BE COPIED AND MODIFIED



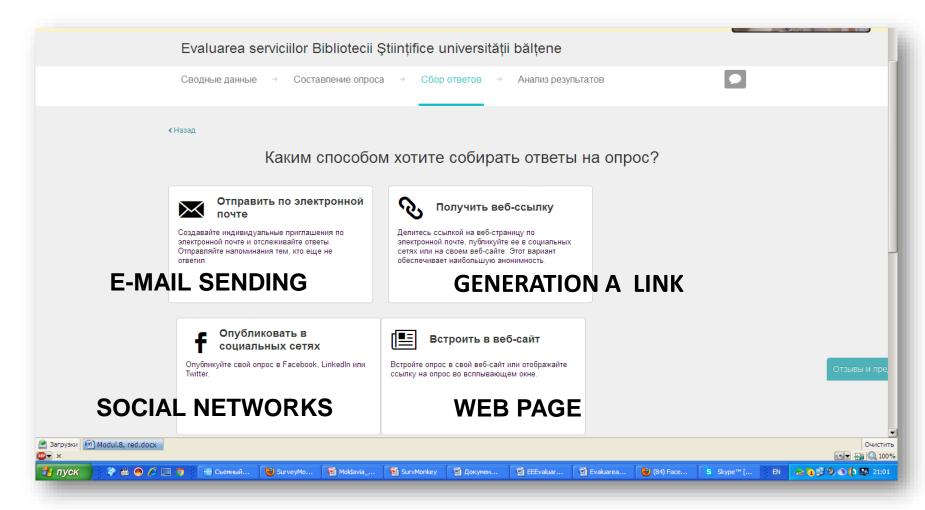








COLLECTING RESPONSES



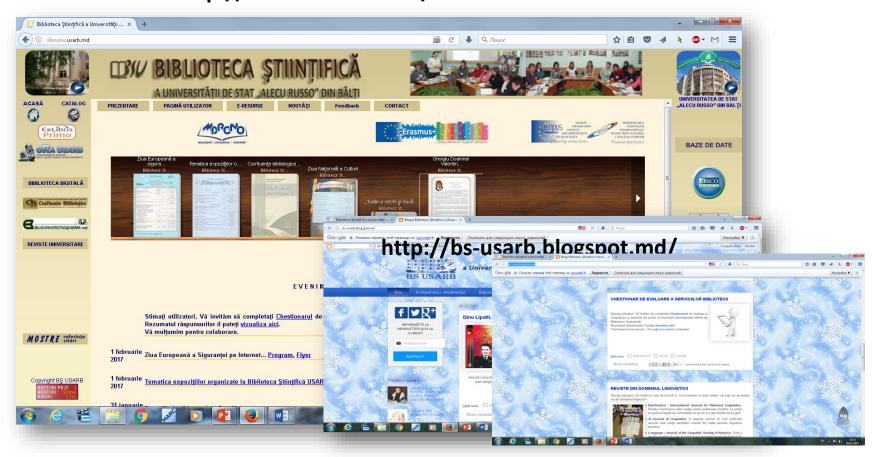








Questionnaire evaluation of the content and Library access services information resources http://libruniv.usarb.md/









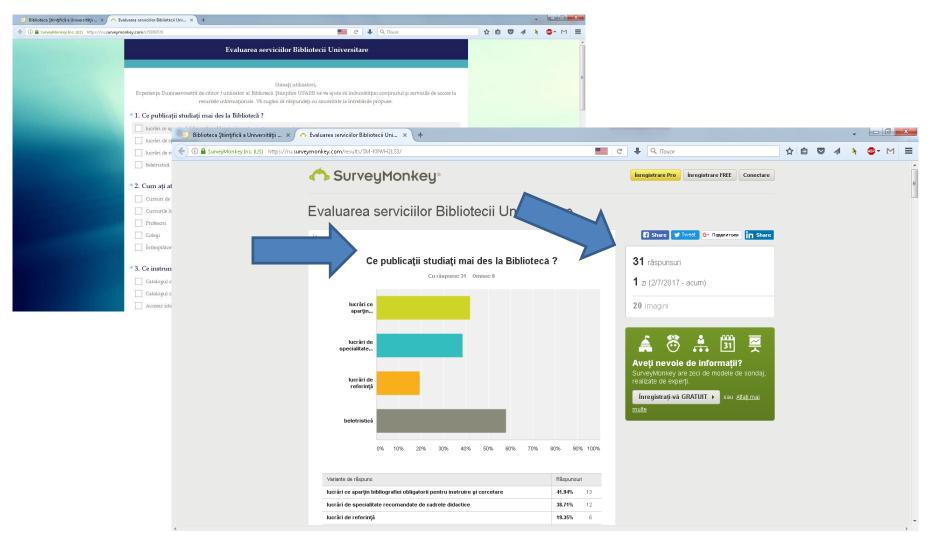


Questionnaire evaluation of the content and Library access services information resources https://www.facebook.com/pages/Biblioteca-Ştiinţifică-a-US-ARussoBălţi/105501092868494?fre



ANALYSIS OF RESPONSES, QUALITATIVE RESEARCH













YOUTUBE TUTORIAL

HOW TO CREATE A QUESTIONNAIRE

https://www.youtube.com/watch?v=ISeTc
qDGSUg

How to interpret data

https://www.youtube.com/watch?v=9zOO4E9 9roY









DIFFERENT PLATFORMS FOR CREATING ONLINE SURVEYS

- 1. Poll Builder
- 2. Quiz Star for Teachers
- 3. Kwiqpoll
- 4. Flisti
- 5. Micropoll
- 6. Obsurvey









APPLICATIONS

201

Co-funded by the Erasmus+ Programme of the European Union





Make up 10 questions for your theme:

Libraru Network Support Services

- 2 questions of characterization
- 5 questions using scales: Stapel, Likert, interval, ordinal and proportion odds
- 3 open questions









LIKERT SCALE

A Likert scale is a psychometric scale commonly used in questionnaires, and is the most widely used scale in survey research, such that the term is often used interchangeably with rating scale even though the two are not synonymous. When responding to a Likert questionnaire item, respondents specify their level of agreement to a statement. The scale is named after its inventor, psychologist Rensis Likert.

Likert-type scales are useful when you are measuring latent constructs - that is, characteristics of people such as attitudes, feelings, opinions, etc. In quality management Likert scale is used to measure customer satisfaction on services or products supplied by the library.

Usually, Likert-type scales use statements ("Please rate the extent to which you agree/disagree with the following:") and use 5 or 7-point response scales (most commonly). The response scales use anchors such as 1 = Strongly Disagree, 2 = Disagree, 3 = Neutral, 4 = Agree, 5 = Strongly Agree, etc.









LIKERT SCALE Questions

Here is an example of an Opinion Scale/Likert question:

- 1. How concerned are you about the need for first aid on the water?
 - 1. Very Concerned
 - 2. Concerned
 - 3. Neither Concerned or Unconcerned
 - 4. Not really concerned
 - 5. Not concerned at all
 - 6. Not applicable
- 2.
- 1. Very Concerned
- 7. Concerned
- 8. Neither Concerned or Unconcerned
- 9. Not really concerned
- 10. Not concerned at all
- 11. Not applicable
- 3.__
 - 1. Very Concerned
 - 12. Concerned
 - 13. Neither Concerned or Unconcerned
 - 14. Not really concerned
 - 15. Not concerned at all
 - 16. Not applicable









Stapel Scale is a unipolar rating scale designed to measure the respondent's attitude towards the object or event. The scale is comprised of 10 categories ranging from -5 to +5 without any neutral point (zero).

Itemised Rating Scales Staple scale +5 +5 +4 +3 +3 +2 +2 +1 +1 High quality Poorservice -1 -1 -2 -2 -3 -4 -5 -5

https://www.google.com/search?q=despre+Stapel+Scale&biw=1280&bih=913&tbm=isch&imgil=QFKgEpq6xu



THANK YOU.

E-mail: valeandrew@gmail.com